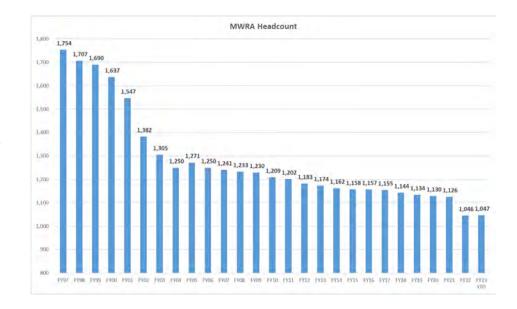


Update on Office Relocation Project Contract 7980

February 15, 2023



- In 1999, MWRA merged the Waterworks and Sewerage Divisions into a new Operations Division to gain efficiencies
- Nine old MDC sites were consolidated into the Chelsea Facility in 2001
- As staffing has declined over the years, space needs have been reduced
- With the advent of telework, space needs have been reduced further









Deer Island - Existing Space







Deer Island - New Wiring, Ceiling Tiles, Lights, Carpet





Chelsea - New Wiring, Ceiling Tiles, Lights, Carpet





New Carpets and Cubicles






Carrels and Wall Art







New Cubicles and Refurbished Offices





Collaboration Areas





- Chelsea Phase 1 (expect to be ready for occupancy February 22nd)
- Deer Island Phase 1 (expect to be ready for occupancy March 1st)
- Phase 2 (to commence February 22nd)
- Goal to be complete by end of April



Key Indicators of MWRA Performance FY2023 Second Quarter

February 15, 2023




MWRA's Orange and Yellow Notebooks: Key Performance Indicators

Quarterly Orange and Monthly Yellow Notebooks

Tracks metrics throughout MWRA

- Operations and Maintenance
- Financial
- Business and Administration

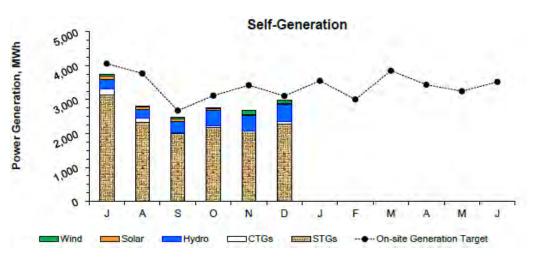




Orange Notebook Chapters

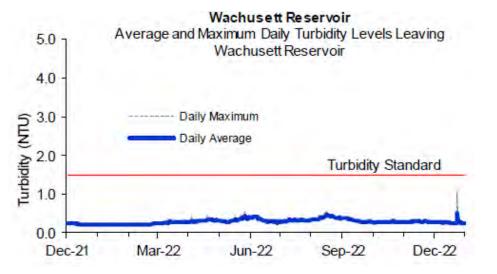
- Operations and Maintenance
- Construction Programs
- Drinking Water Quality and Supply
- Wastewater Quality
- Community Flows and Programs
- Business Services
- Other Management

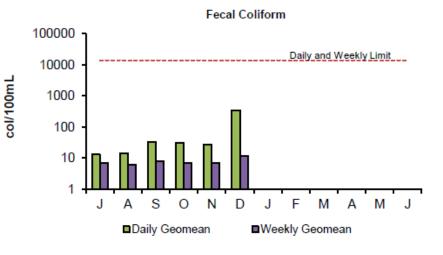
Deer Island Self Power Generation – FY23





Deer Island Treatment Island Plant





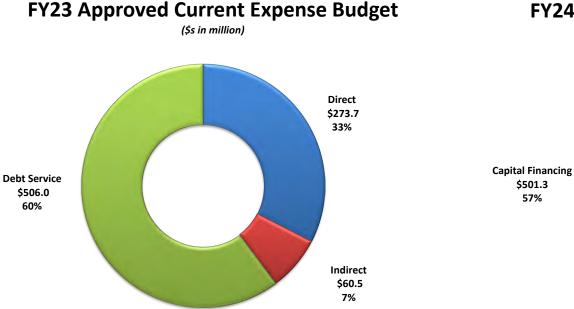
Fecal Coliform is an indicator for the possible presence of pathogens. The levels of these bacteria after disinfection show how effectively the plant is inactivating many forms of disease-causing microorganisms. In the 2nd Quarter, all permit conditions for fecal coliform were met.



MWRA Fiscal Year 2024 Proposed Current Expense Budget

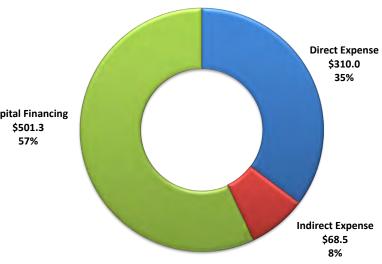
February 15, 2023





FY24 Proposed Current Expense Budget

(\$s in million)



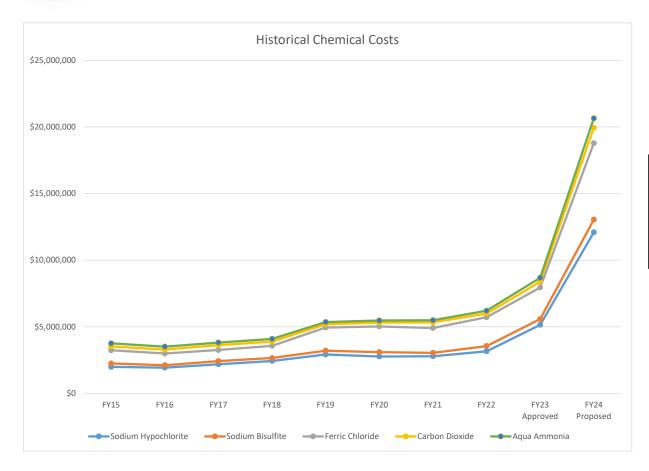


- \$123.1 million in FY24, increase of \$4.1 million or 3.5%
- FY24 Funds 1,168.0 FTEs (1,167.4 FTEs in FY23)
- Includes a Vacancy Adjustment (reduction) of \$2.7 million



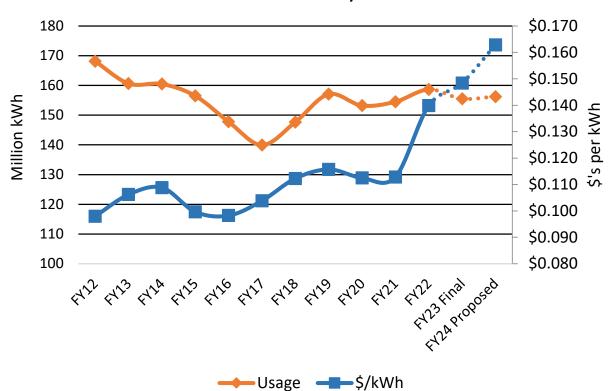
MWRA Career Opportunities

FY24 Proposed CEB: Direct Expenses - Chemicals



Chemical	\$ Change	% Change
Sodium Hypochlorite	\$6.9 million	135.1%
Ferric Chloride	\$3.4 million	142.5%
Carbon Dioxide	\$727,000	166.4%
Sodium Bisulfite	\$513,000	116.4%
Aqua Ammonia	\$413,000	142.0%

FY24 Proposed CEB: Direct Expenses - Electricity



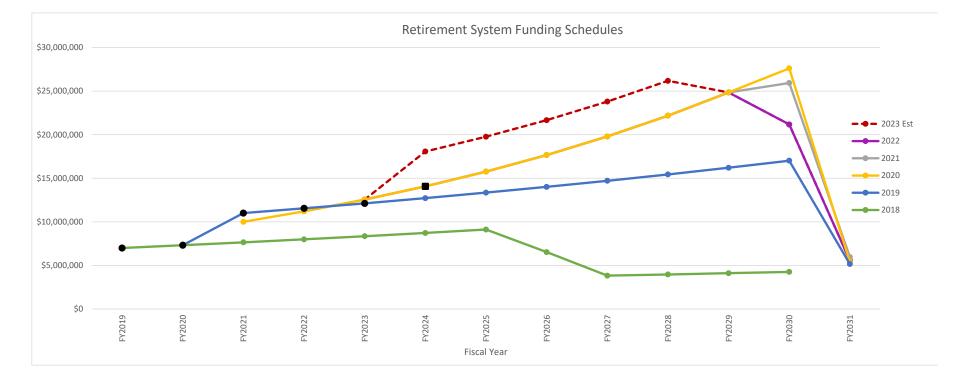
Electricity



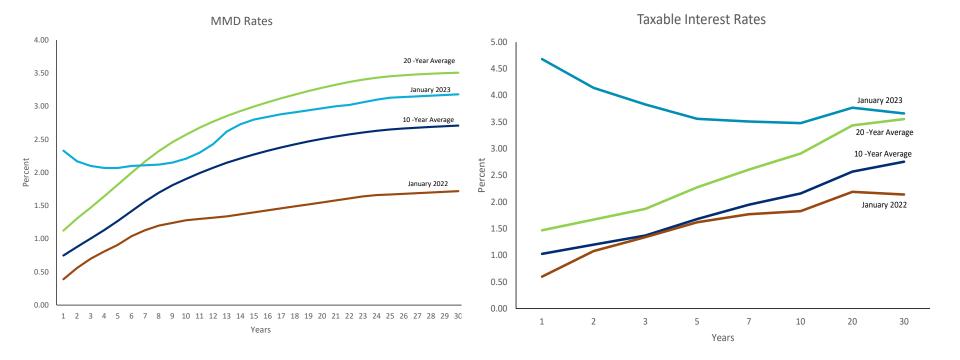
- \$26.9 million in FY24, increase of \$9.9 million or 58.1%
- \$3.7 million projected cost increases due to inflation
- Quantity Assumption: 103.2 dry tons per day
- \$6.2 million is for potential landfill disposal costs due to PFAS issues



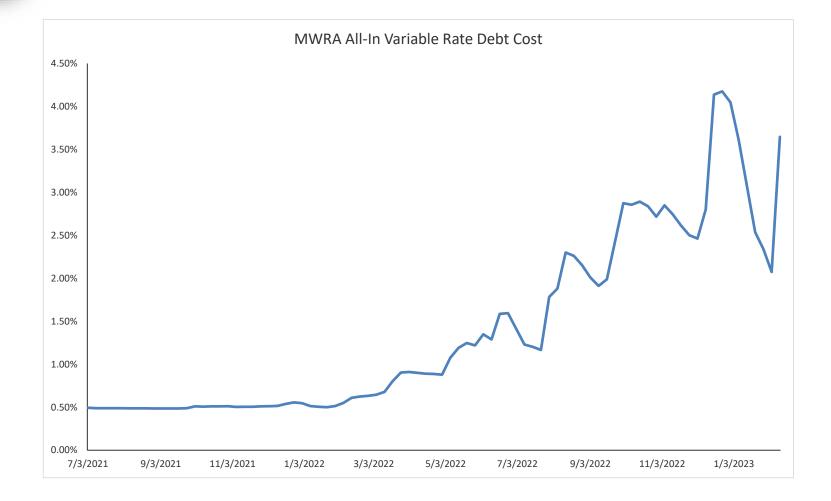
FY24 Proposed CEB: Indirect Expenses - Retirement System Funding Schedules



FY24 Proposed CEB: Capital Finance – Interest Rates

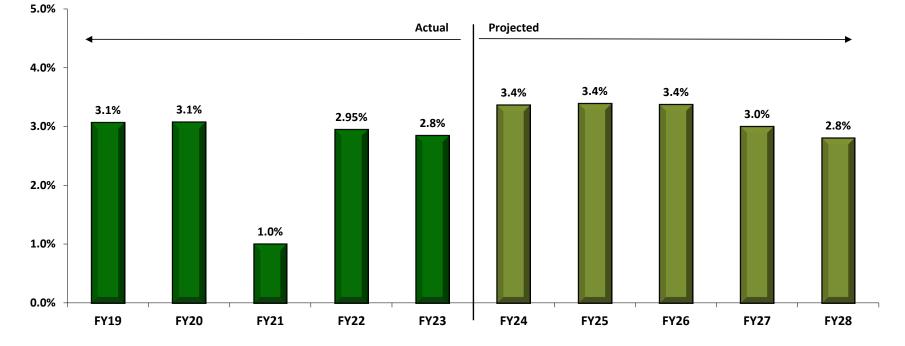


FY24 Proposed CEB: Capital Finance - Variable Rates



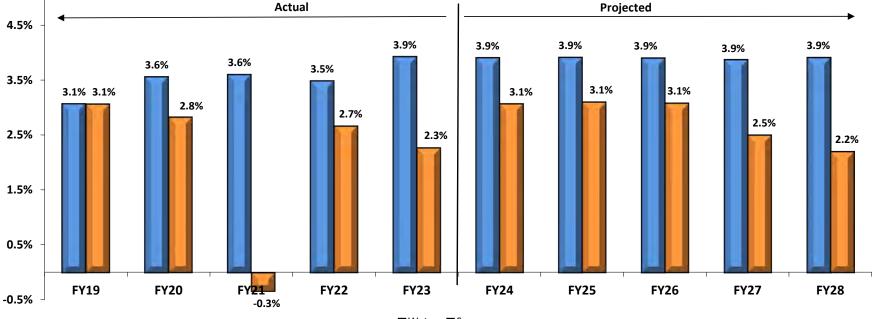


MWRA Combined Utilities Historical and Projected Rate Revenue Changes





MWRA Water & Sewer Utilities Historical and Projected Rate Revenue Changes



🛛 Water 🛛 Sewer



- Transmit Proposed Budget to Advisory Board for 60 day review
- Public Hearing
- MWRA Board Hearing
- Staff will present Draft Final Budget in May
- Staff anticipate FY24 Budget adoption in June



Purchase of Electricity for MWRA Interval Accounts

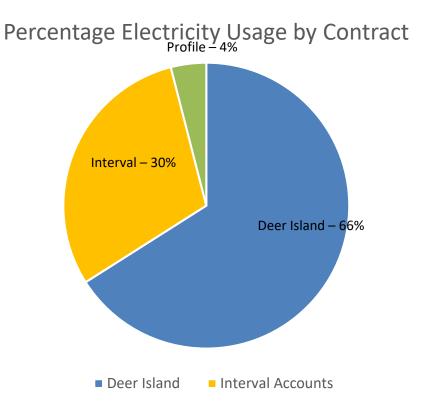
February 15, 2023



FY22 Electricity Usage by Contract

Electricity Usage in FY22:

- Deer Island 105,833 MWh
 - 1 Account
- Interval Accounts 47 MWh
 - 28 Accounts
- Profile Accounts 6 MWh
 - 40 Accounts





Clarifier Rehabilitation Phase II

Deer Island Treatment Plant Contract 7395

February 15, 2023



Clarifier Rehabilitation Phase II



Facility Startup

- 1995 (28 years) Primary Clarifiers A-D
- 1997-2001 (22-25 yrs): Secondary Clarifiers A-C
- 1998-1999 (24 yrs): Original Coatings Primary Clarifiers

Major Upgrades to Date:

- 2009 Award Clarifier Rehab Phase I
- 2013 Award Scum Skimmer upgrade

- Both projects suggested need for future work: including concrete repair/coatings and gate replacement all for asset protection.

• 2023 – Contract 7395, Clarifier Rehab Phase II

Deer Island's Primary and Secondary Clarifiers are mission-critical elements for NPDES permit compliance

Clarifier Rehabilitation Phase II Elements





Major Upgrades Include:

- 250,000 sq ft of concrete repairs interior*
- 450,000 sq ft of coatings interior tanks* (equivalent to 10 football fields)
- * work completed in confined space in active plant
- Replace over 900 gates
- 360 SS316 collector drives
- 65,000 feet SS316 Drive Chain
- Over 10 miles of conductors/conduit
- 10,000 feet of grease lines
- Over 1,200 sprockets
- 3,000 LF of 14" SS aeration piping
- Approximately 400 hatches

Clarifier Rehabilitation Phase II Elements



Coating Failures



Concrete Repair



Shafts, Wear Strips/Shoes, Flights



Gates, Baffles, Shafts, Flights



Collector Drives



Bidder	Amount
Walsh Construction	\$289,359,690
Engineers Estimate	\$227,800,000

• Bid was approx. \$61.3 million or 26.7% higher than the Engineer's Estimate

Bid Review:

- Walsh included all aspects of the work
- No out of scope work was included
- Walsh has significant experience working in the tanks and on Deer Island



• D/MBE goal for project

- Goal 4.20%
- Walsh proposed 4.34%
- Value of proposed participation

\$12,540,162

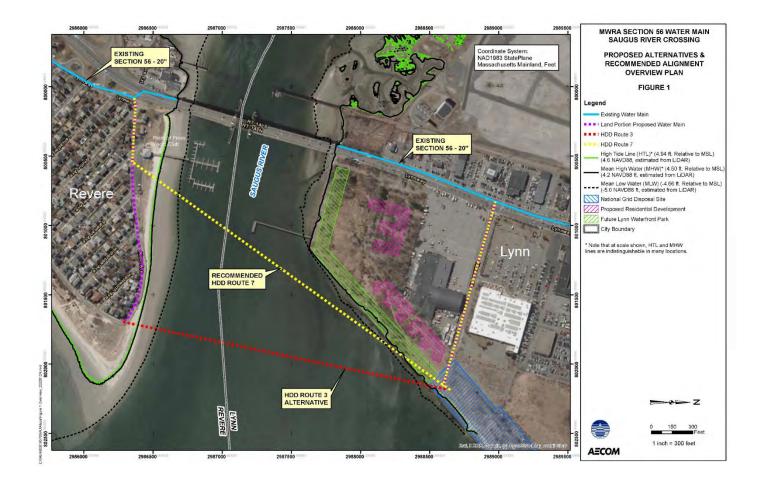
- D/WBE goal for project
 - Goal 4.50%
 - Walsh proposed 1.29%
 - Value of proposed participation \$3,745,530
- Requested partial waiver of D/WBE participation requirements



Section 56 Saugus River Crossing Amendment No. 1 Contract 7454

February 15, 2023

Section 56 Project Map





<u>Time Extension – 27 Months</u>

Out of Scope Work

- Archeological investigations \$49,778
- Additional geotechnical assessment \$351,500
- Chapter 91 license and additional MEPA Environmental permitting \$258,000
- Costs due to Time Extension
- Additional project management \$225,580
- Escalation due to time extension \$115,135